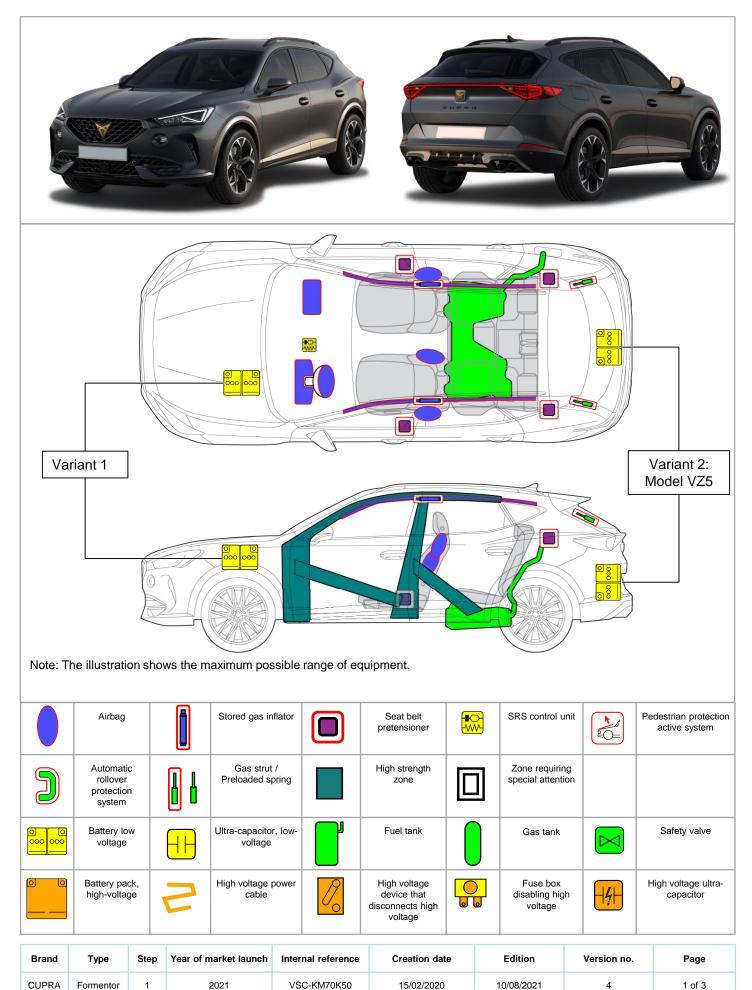


#### CUPRA FORMENTOR

(from 2021)





CUPRA	Formentor	1	2021	VSC-KM70K50	15/0



(from 2021)

### 1. Identification / recognition

Logo





Exhaust pipes (VZ5)

# 2. Immobilisation / stabilisation / lifting


#### Immobilising the vehicle

Press button "P" (park) and operate handbrake.





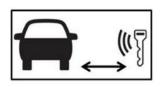
#### Lifting points



Suitable lifting points

### 3. Disable direct hazards / safety regulations

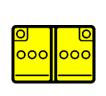


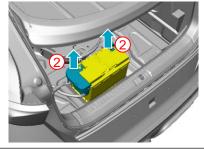


1. Press start and stop button if the vehicle is fitted with a "keyless entry" system.



- 2. (Variant 1) Disconnect the 12V on-board electrical system battery in the engine compartment using a suitable tool.
- Switch off the vehicle electrical system: Disconnect first the negative pole (-) and then the positive pole (+) of the on-board battery.





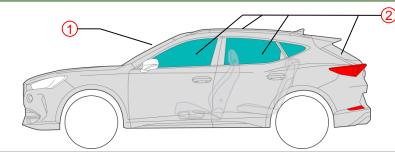
2. (Variant 2) Disconnect the 12V on-board electrical system battery in the trunk using a suitable tool. Switch off the vehicle electrical system: Disconnect first the negative pole (-) and then the positive pole (+) of the on-board battery.

Brand	Туре	Step	Year of market launch	Internal reference	Creation date	Edition	Version no.	Page
CUPRA	Formentor	1	2021	VSC-KM70K50	15/02/2020	10/08/2021	4	2 of 3



(from 2021)

## 4. Access to the occupants



## Glazing:

- 1 Laminated glass
- 2 Single-pane safety glass

# 5. Stored energy / liquids / gases / solids









Max 55l









12 V

## 10. Explanation of pictograms used







Explosive



Corrosive



Hazardous to the human health



Environmental hazard



Petrol fuel



Diesel fuel

Brand	Туре	Step	Year of market launch	Internal reference	Creation date	Edition	Version no.	Page
CUPRA	Formentor	1	2021	VSC-KM70K50	15/02/2020	10/08/2021	4	3 of 3